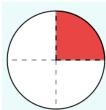
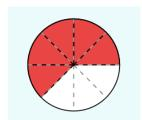

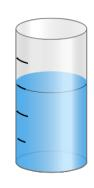
1. Write the fraction value beside each of the following pictures. (6 marks)












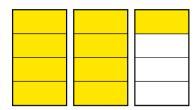



2. Draw a picture to represent the following fractions (circles, rectangles, see above for ideas). (2 marks)

1 2

2

3. What is the value of the following mixed fractions? (4 marks)





4. Complete the chart below. (12 marks)

Fraction	Decimal	Percentage	Fraction out of 100
3			
4			
1			
8			
5			
10			
15			
60			